Series 943

Cold Cathode Vacuum Gauge System



The Series 943 Cold Cathode vacuum gauge system includes the Series 943 digital controller and two cold cathode sensors: the Series 421 sensor for UHV use, or a lower cost Series 423 I-Mag® sensor for OEM or industrial use. The Series 943 Cold Cathode vacuum gauge system is designed to be user-friendly and to provide fast, reliable pressure measurement from 10⁻¹⁰ to 10⁻² Torr.

The 943 digital controller features two standard independent relay set points, which allows you to confidently control your process. Adjust the set points from the front panel while viewing the display. Red LEDs indicate set point activation status.

The Series 943 displays pressure from 10⁻¹⁰ to 10⁻² Torr using a high visibility LED display. Two types of analog output are standard, for remote monitoring of pressure. An internal converter provides output that allows a simple log conversion from voltage to pressure over the entire operating range. A fast responding, buffered analog output is also provided through the 15 pin accessory connector on the rear panel.

Front panel functions allow the user to disable the high voltage, as well as set a pressure at which the cold cathode will automatically turn off. This prevents the controller from displaying incorrect readings when the pressure goes above the operating range of the sensor.

Product Features

- Wide pressure measurement range 10⁻¹⁰ to 10⁻² Torr
- Digital LED display with set point status indicators
- Choice of two cold cathode sensors; Series 421 or Series 423 I-Mag[®]
- Fast system control with two set points
- Sensor tubes may be mounted in any position without affecting reading
- No filaments to burn out
- No need to degas the gauge
- No adjustment in emission current or filament voltage required
- Cleaning of sensor is easy with a demountable tube
- Sensor tube less susceptible to contamination due to isolated collector



Applications

The 943 Cold Cathode vacuum gauge system is well-suited for industrial, process and analytical applications including pressure measurement of high vacuum chambers and control of high vacuum systems. Areas of applications may include high energy physics, analytical instruments, laser production, ion implantation, mass spectrometry, or PVD.

Cold Cathode Sensors

Using an inverted magnetron design, the 423 I-Mag® and 421 sensor can operate at pressures much lower than a traditional Penning cold cathode sensor — as low as 10⁻¹¹ Torr with the proper controller. This increased pressure range makes the cold cathode sensors ideal for UHV use.

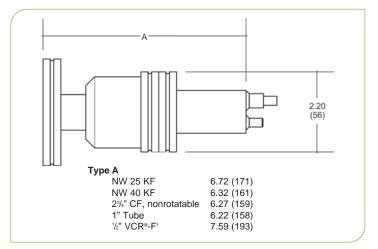
A unique design feature of the cold cathode sensors is a second feedthrough for ion collection. In an ordinary single feedthrough design, any current leakage between the anode and ground would result in pressure measurement errors. Only the ion current from the cathode contributes to a measurement reading in a dual feedthrough design, making it ideal for process monitoring.

With no filament to burn out, both the 423 I-Mag® and 421 sensors are not ruined by sudden inrushes of air and are resistant to vibration damage. Additionally, there is no need to adjust the emission current or to degas the gauge, reducing response time to pressure changes.

The 421 sensor should be selected when you want to bake the sensor to 250°C with the magnet in place. The sensor connectors need to be removed.

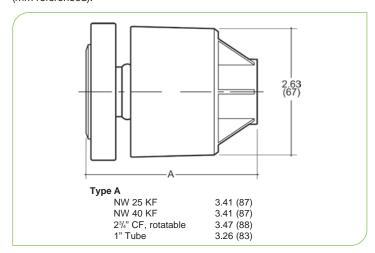
The 423 I-Mag sensor was created to provide a lower cost alternative to the 421. The sensor is more compact, less expensive and easier to maintain. If bakeout is required, the magnets and sensor connectors can be removed and the sensor can be baked to 400°C.

In addition, MKS provides a variety of customized gauges to suit specific customer needs. This includes special sensors for many semiconductor processes as well as high energy physics facilities. We have special versions of the 421 that will operate at 200°C or others that can be used in high radiation environments.



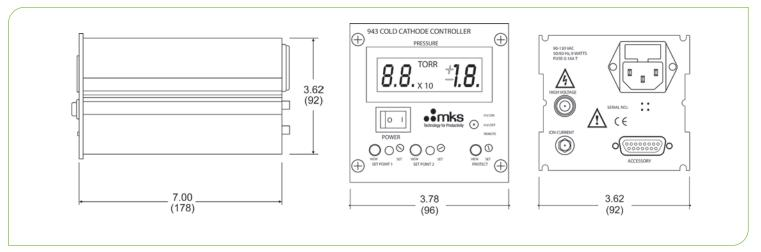
Dimensional Drawing - Series 421 Sensor

Note: Unless otherwise specified, dimensions are nominal values in inches (mm referenced).



Dimensional Drawing - Series 423 I-Mag® Sensor

Note: Unless otherwise specified, dimensions are nominal values in inches (mm referenced).



Dimensional Drawing - Series 943 Cold Cathode Controller

Note: Unless otherwise specified, dimensions are nominal values in inches (mm referenced).



Specifications

Measurement Range	1.0×10^{-10} to 1.0×10^{-2} Torr
· ·	1.3×10^{-10} to 1.3×10^{-2} mbar 1.3×10^{-8} to 1.3 Pa
Set Point Range	2.0 x 10 ⁻⁹ to 9.0 to 10 ⁻³ Torr
	2.7×10^{-9} to 1.2×10^{-2} mbar 2.7×10^{-7} to 1.2 Pa
Operating Temperature	5° to 40°C (41° to 104°F)
Storage Temperature	-10° to 55°C (14° to 104°F)
Relative Humidity	80% maximum for temperatures less than 31°C, decreasing linearly to 50% maximum at 40°C
Altitude	2000 m maximum
Power Requirements	100 to 120 VAC, 50/60 Hz, 9 W 220 to 240 VAC, 50/60 Hz, 9 W
Resolution	1% of indicated decade
Set Points	2 independently set, SPDT contacts, resistive load; 1 A @ 30 VAC or 24 VDC
Set Point Response	50 msec for pressures >10 ⁻⁸ Torr
Output Voltage	Analog: 0 to 9 VDC Logarithmic Analog: 1 to 9 VDC, 1 V per decade
Front Panel Controls	Power on/off; set point and protect view buttons, LED set point indicators, set point and protect adjust potentiometers, high voltage on/off/remote toggle switch
Display	Red LED, 7 segments digits 14 mm in height, $\pm 60^{\circ}$ viewing angle, 2 digits (1 leading) with 1½ digit signed exponent, Units shown in either Torr, mbar or Pascal, update rate: 250 msec
Weight	2.5 lbs. (1.1 kg)
Compliance	CE
421 Sensor	
Measurement Range	1.0×10^{-11} to 1.0×10^{-2} Torr 1.0×10^{-11} to 1.0×10^{-2} mbar 1.0×10^{-9} to 1.0 Pa
Materials Exposed to Vacuum	Stainless steel, silver-copper brazing alloy, alumina ceramics, aluminum AL 6061, Elgiloy®, OFHC® copper
Reproducibility	5% of reading at constant temperature
Cables and Connectors	Cables connected via bayonet and threaded type coaxial connectors
Bakeout Temperature	250°C connectors off; 125°C connectors on
Operating Temperature	0° to 125°C (32° to 257°F)
Calibration Gas	Air/nitrogen
Installation Orientation	Any
Internal Volume	1.8 in.3 (30 cm³) maximum
Weight with CF	2.8 lbs. (1.3 kg) w/ CF
423 I-Mag [®]	
Measurement Range	1.0 x 10 ⁻¹¹ to 1.0 x 10 ⁻² Torr
	1.0 x 10 ⁻¹¹ to 1.0 x 10 ⁻² mbar 1.0 x 10 ⁻⁹ to 1.0 Pa
Materials Exposed to Vacuum	Stainless steel, 6061 aluminum, Inconel®, glass and alumina ceramic
Reproducibility	5% of reading at constant temperature
Cables and Connectors	Tube Side: molded connector with a positive locking bolt Controller Side: bayonet connector and threaded coaxial connector
Bakeout Temperature	To 400°C (752°F) with CF flanges, with magnet and cable removed
Operating Temperature	0° to 70°C (32° to 158°F)
Calibration Gas	Air/nitrogen
Installation Orientation	Any
Internal Volume	0.9 in.3 (15 cm³) maximum
Weight with CF	2.0 lbs (0.8 kg) w/CF

Ordering Information

Series 943 Controller 1,2		
943-A-120V50-TR-PC	Series 943 Controller, Torr readout, 50 Hz, 100-120 volts	
943-A-120V60-TR-PC	Series 943 Controller, Torr readout, 60 Hz, 100-120 volts	
943-A-220V50-TR-PC	Series 943 Controller, Torr readout, 50 Hz, 220-240 volts	
943-A-220V60-TR-PC	Series 943 Controller, Torr readout, 60 Hz, 220-240 volts	
943-A-120V50-MB-PC	Series 943 Controller, mbar readout, 50 Hz, 100-120 volts	
943-A-120V50-MB-PC	Series 943 Controller, mbar readout, 30 Hz, 100-120 volts	
943-A-220V50-MB-PC	Series 943 Controller, mbar readout, 60 Hz, 120-120 Volts Series 943 Controller, mbar readout, 50 Hz, 220-240 volts	
943-A-220V60-MB-PC	Series 943 Controller, mbar readout, 60 Hz, 220-240 volts	
943-A-120V50-PA-PC	Series 943 Controller, Pascal readout, 50 Hz, 100-120 volts	
943-A-120V60-PA-PC	Series 943 Controller, Pascal readout, 60 Hz, 100-120 volts	
943-A-220V50-PA-PC	Series 943 Controller, Pascal readout, 50 Hz, 220-240 volts	
943-A-220V60-PA-PC	Series 943 Controller, Pascal readout, 60 Hz, 220-240 volts	
423 I-Mag® Cold Cathode Senso	r	
104230004	423 I-Mag Cold Cathode Sensor, NW 25 KF	
104230001	423 I-Mag Cold Cathode Sensor, NW 40 KF	
104230002	423 I-Mag Cold Cathode Sensor, 2 3/4" CF	
104230003	423 I-Mag Cold Cathode Sensor, 1" Tube	
421 Cold Cathode Sensor		
104210004	421 Cold Cathode Sensor, NW 25 KF	
104210001	421 Cold Cathode Sensor, NW 40 KF	
104210002	421 Cold Cathode Sensor, 2 3/4" CF	
104210003	421 Cold Cathode Sensor, 1" Tube	
104210005	421 Cold Cathode Sensor, 8 VCR®-F3	
423 I-Mag® Cold Cathode Cables	S	
100002505	2 ft. (0.6 m)	
100007873	10 ft. (3.0 m)	
100007874	25 ft. (7.6 m)	
100002395	50 ft. (15 m)	
100008759	Custom Cable	
421 Cold Cathode Cables		
100006171	10 ft. (3.0 m)	
100006172	25 ft. (7.6 m)	
100006173	50 ft. (15.2 m)	
100006174	100 ft. (30.5 m)	
100006175	Custom Cable	
Accessories		
103150001	Power Cord, 115 VAC	
100005087	Series 943 Output Connector Kit	
100005021	Mounting Hardware	
100006734	Rebuild Kit for Series 421 Cold Cathode Sensor (6 bolt, 1/4-28)	
100002353	Rebuild Kit for Series 423 I-Mag Sensor	
100005279	Wrench for Series 421 Sensor Rebuild Kit	
100000210	THE TOTAL SOLIDO 12 TO SOLIDO THOU HOUSE THE	

Series 943 Cold Cathode Manual

³ VCR®-compatible parts may be used.



www.MKSINST.com

100009887

+1-978-645-5500 I +1-800-227-8766

 $^{^{\}mbox{\tiny 1}}$ Includes controller, power cord, manual and output connector.

 $^{^{2}}$ Controller also available without power cords. NA is inserted into the part number instead of PC