Terminal Type AC Current Isolated Transducer (AC Power) MODEL TZ-1DA





Input Specification

Code No.	Input (A)	Input resistance	Input allowable range
1	0 to 1AAC	loss than 0.050	less than 7.5A AC (less than 1msec 15A AC)
2	0 to 5A AC		
Y	Other than the above		

For Code No. Y

Limit of specifications

Less than 5 A AC and more than 0 A AC Span : Less than 5 A AC and more than 1 A AC Input frequency : 40 to 1000Hz Note : A measurement error may become larger when higher harmonic wave components of more than input frequency are contained.

Output Specification

Code No.	Output signal	Allowable Loadresistance	
0	0 to 5V DC	More than 2kΩ	
1	1 to 5V DC		
2	0 to 10V DC	More than 4kΩ Negative output:more than 10kΩ	
3	-10 to 10V DC		
4	-2 to 2VDC	More than 2kΩ Negative output:more than 10kΩ	
5	-2.5 to 2.5VDC		
6	-5 to 5VDC		
7	0 to 4VDC	More than 2kΩ	
A	4 to 20mADC	Less than 550Q	
В	0 to 20mADC		
Y	Other than the above		

For code No. Y

Limit of specifications

Voltage output : Less than +15 VDC and more than -12 VDC Minimum span : Less than +27 VDC and more than 0.06 VDC (Road resistance : $10k\Omega$ at the output exceeding 10V, and a negative output) (Base accuracy : ±0.25 %F.S and temperature characteristic : ±0.03 %F.S/°C for a span of less than 1V)

Current output : Less than +20 mADC and more than 0 mADC Minimum span : Less than +20 mADC and more than 1 mADC Outputs can be reversed for both voltage and current outputs.

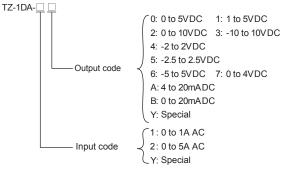
General Specifications

Base Accuracy :	±0.2%F.S (5 to 100%F.S)(25°C±2°C)			
	±1.0%F.S (0 to 5%F.S)(25°C±2°C)			
Power supply variation :	±0.06 %F.S (±0.5% to the input of 0 to 5%)			
Load resistance variation :±0.1 %F.S (±0.5% to the input of 0 to 5%)				
Frequency variation :	±3 %F.S(Based on 60Hz)			
Temperature characteristic : ±0.02 %F.S/°C				
Response time :	Less than 700msec (0→90%)			
Front adjustments :	±5% for zero and span			
Insulation resistance :	Between input and output/power supply ;			
	More than 100MΩ at 500 VDC			
Dielectric strength :	Between input and output/power supply ;			
-	For 1 min. at 2000VAC			
Power supply voltage :	100 to 240VAC ±10 %			
Consuming current :	Less than 20mA (100VAC at voltage output)			
	Less than 25mA (100VAC at current output)			
Operating ambient temperature : -5 to 50°C				
Operating ambient humidity : Less than 90 %RH (No-condensing)				
Storage temperature :	-10 to 70°C			
Storage humidity :	Less than 60%RH (No-condensing)			
Case material :	ABS resin (Black) 94V-2			
Weight :	Approx. 80g			
Vibration resistance :	Frequency: 10 to 55Hz; ampliutde(half):			
	0.15mm to 10 sweeps of 5 min each in X, Y,			
	and Z directions			

Features

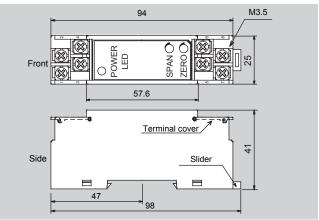
- AC power supply 90 VAC to 240 VAC
- DIN rail mounting
- Input/Output/Power supply isolated

Ordering Code



(Example) TZ-1DA - 1A

Dimensions

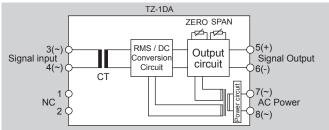


Connection Diagram



Note : Pay attention to the connection polarity.

Block Diagram



Watanabe Electric Industry Co.,Ltd