

CSU550AP

550 Watts Distributed Power System

Data Sheet

Front-end Bulk Power Total Output Power: 550 W continuous Wide Input Voltage: 90 - 264 Vac; 164 - 320 Vdc

SPECIAL FEATURES

- 550 W output power
- High power and short form factor
- 1U power supply
- High density design: 17 W/in³
- Active Power Factor Correction
- EN61000-3-2 Harmonic compliance
- Inrush current control
- 80plus Platinum efficiency
- N+M redundant N+M ≤ 4
- Hot-pluggable
- Active current sharing
- Full digital control
- PMBus compliant
- Accurate inut power reporting
- Reverse airflow option

COMPLIANCE

- Conducted/Radiated EMI Class A
- EN61000-4-11

SAFETY

- UL/cUL
- UL + CB Report
- CE Mark
- CCC
- BSMI
- KC
- TÜV



Electrical Specifications				
Input				
Input range	90 - 264 Vac; 164 - 320 Vdc			
Frequency	47 Hz to 63 Hz			
Efficiency	80plus Platinum efficiency			
Max input current	8.0 Arms @ 90 Vac			
Inrush current	10 Apk			
Conducted EMI	Class A -6 dB			
Radiated EMI	Class A -6 dB			
Power factor	>0.89 beginning at 10% load			
ITHD	<10% beginning at 20% load			
Leakage current	0.85 mA			
Hold-up time	13 ms at full load			

Output						
	Mair	DC Out	tput	Standby DC Output		
	MIN	NOM	MAX	MIN	NOM	MAX
Nominal setting (12 V / 1 A, 12 VSB / 0.1 A)	12.05	12.15	12.25	12.05	12.2	12.35
Total output regulation range	11.4 V		12.6 V	11.4 V		12.6 V
Dynamic load regulation range	11.4 V		12.6 V	11.4 V		12.6 V
Output ripple			120 mV			120 mV
Output current	0		45 A	0		2.5 A
Current sharing	Within ±59	% @ full lo	oad rating	N/A		
Capacitive loading	500 μF		25000 µF	100 μF		3100 µF
Start-up from AC to output			3000 ms			1500 ms
Output rise time	5 ms		70 ms	1 ms		25 ms



Electrical Specifications

D	ومروانا وروا	- /B/I - i	(A d
Pro	tection:	s uviain	Output)

	Minimum	Nominal	Maximum	Units	Comment
Peak current			54	А	
Output OCP	55		62	А	
Dynamic loading setup	11.4		12.6	V	60% rated load step, 0.5 A/µs slew rate; 2000 µF / 1 A min
Output OVP	13.3		14.5	V	Latch
Overtemperature protection		Yes			
Fan fault protection		Yes			
Standby Output					
Peak current			2.75	А	
Output OCP	3.0		4.5	А	
Output OVP	13.3		14.5	V	
Dynamic loading setup			±5	%	Load step 1A, Slew rate: 0.5 A / µs / 100 µF

tp tp tp tp

Е	ec	trica	al Si	pec	ifica	tions

ΙE			

POWER SUPPLY CONDITION	LED STATE
Normal work	GREEN
No AC power to all power supplies	OFF
AC present / Only 12 VSB on (PS off) or PS in CR state	1 Hz Blink GREEN
AC cord unplugged; with a second power supply in parallel still with AC input power	RED
Power supply warning events where the power supply continues to operate; high temp, high power, high current, slow fan, input voltage lower than 90 Vac (not warning above 90 V condition, must be warning state below 85 V condition)	1 Hz Blink RED
Power supply critical event causing a shutdown; failure, OCP, OVP, fan fail	RED

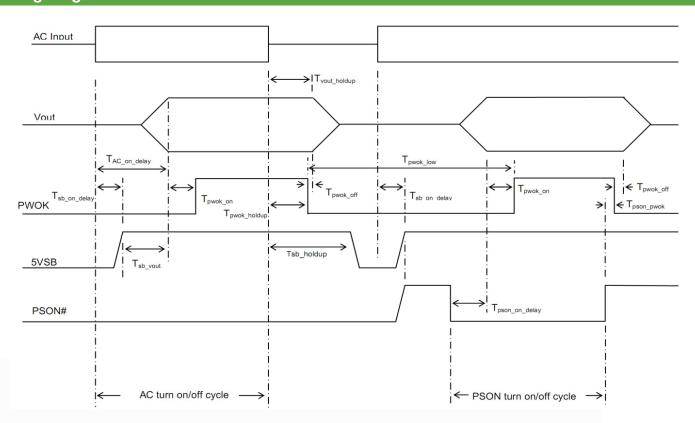
Firmware Reporting And Monitoring

	Accuracy Range					
Output loading	10% to 30%	> 30% to 50%	> 50% to 100%			
READ_PIN and READ_EIN	±6 W	±3%	±2%			
READ_IOUT	±0.4 A	±2%	±2%			
READ_TEMPERATURE	±3 °C					

Timing S	Timing Specifications						
	Description	Min	Max	Unit			
T _{vout rise}	12 V main output voltage rise time	5.0	70	ms			
1001_100	12 VSB output voltage rise time	1	25	ms			
T _{sb_on_delay}	Delay from AC being applied to 12 Vsb being within regulation		1500	ms			
T _{ac_on_delay}	Delay from AC being applied to all output voltages being within regulation		3000	ms			
T _{vout_holdup}	Time 12 VI output voltage stay within regulation after loss of AC	13		ms			
T _{pwok_holdup}	Delay from loss of AC to de-assertion of PWOK	12		ms			
T _{pson_on_delay}	Delay from PSON# active to output voltages within regulation limits	5	400	ms			
T _{pson_pwok}	Delay from PSON# deactivate to PWOK being de-asserted		5	ms			
T _{pwok_on}	Delay from output voltages within regulation limits to PWOK asserted at turn on	100	500	ms			
T _{pwok_off}	Delay from PWOK de-asserted to output voltages dropping out of regulation limits	1		ms			
T _{pwok_low}	Duration of PWOK being in the de-asserted state during an off/on cycle using AC or the PSON signal	100		ms			
T _{sb_vout}	Delay from 12VSB being in regulation to O/Ps being in regulation at AC turn on	50	1000	ms			
T _{12VSB_holdup}	Time the 12VSB output voltage stays within regulation after loss of AC	70		ms			

to the the di

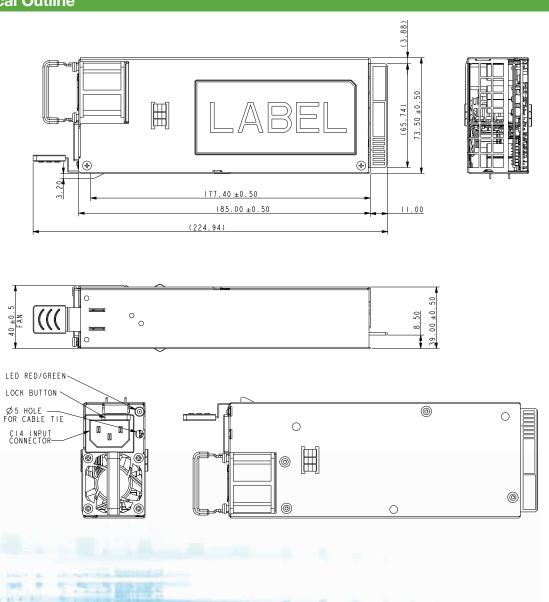
Timing Diagram



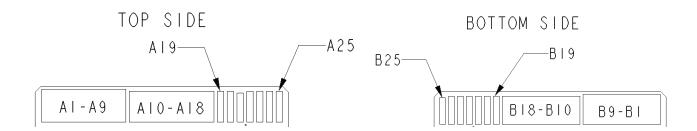
Environmental Specifications				
Operating temperature 0 to 50 °C, the maximum operating temperature (50 °C) is to be derated by 1 °C per 300 m above 2000 m				
Operating altitude	up to 5000 m			
Operating humidity +5% to +85% non-condensing				
Storage temperature -40 °C to +70 °C, non-condensing				
Storage humidity +5% to +95% non-condensing				
Non-operating altitude up to 15,200 meters				
Vibration and shock Standard operating/non-operating random shock and vibration				
RoHS compliance Yes				
MTBF	250,000 hours per Telcordia Issue 2, Method 1, Case 3 at 25 °C ambient at full load			

to to the the

Mechanical Outline



Power Supply Output Card Edge



11 11 11

Connector Definitions	
Output connector part number	Card-edge Card-edge
Mating connector part number	2x25 pin configuration of the FCI power card connector 10035388-102LF

Output Connector Pin Configuration						
Pin	Name	Pin	Name			
A1-A9	GND	B1-B9	GND			
A10-A18	+12 V	B10-B18	+12 V			
A19	SDA	B19	A0 (SMBus address)			
A20	SCL	B20	A1 (SMBus address)			
A21	PSON	B21	12 VSB			
A22	SMBAlert#	B22	CR_BUS#			
A23	-VSENSE	B23	12 V load share			
A24	+VSENSE	B24	Present			
A25	PWOK	B25	Reserved			

Note: PSON connect to GND for power up.

Ordering Information								
Model number	Airflow	Nominal Output Voltage	Set Point	Regulation Band	Minimum Current	Maximum Current	Output Ripple P/P	Standby
CSU550AP-3	Normal fan	12.0 Vdc	11.9 - 12.1 Vdc	11.4 - 12.6 Vdc	0 A	45 A	120 mV	12.0 V @ 2.5 A
CSU550AP-3-001	Reverse fan	12.0 Vdc	11.9 - 12.1 Vdc	11.4 - 12.6 Vdc	0 A	45 A	120 mV	12.0 V @ 2.5 A

WORLDWIDE OFFICES

Americas

2900 South Diablo Way Suite B100 Tempe, AZ 85282, USA +1 888 412 7832

Europe (UK)

Ground Floor Offices, Barberry House 4 Harbour Buildings, Waterfront West Brierley Hill, West Midlands DY5 1LN, UK +44 (0) 1384 842 211

Asia (HK)

14/F, Lu Plaza 2 Wing Yip Street Kwun Tong, Kowloon Hong Kong +852 2176 3333



www.artesyn.com

For more information: www.artesyn.com
For support: productsupport.ep@artesyn.com