

PTH05010

5 Vin Single Output

Data Sheet

Total Power: 54 Watts **# of Outputs:** Single

SPECIAL FEATURES

- 15 A output current
- 5 V input voltage
- Wide-output voltage adjust (0.8 V - 3.6 V)
- Auto-track[™] sequencing*
- Margin up/down controls
- Pre-bias start-up capability
- Efficiencies up to 95%
- Output ON/OFF inhibit
- Output voltage sense
- Point-of-Load-Alliance (POLA) compatible
- RoHS compliant
- Two year warranty

SAFETY

- UL/cUL CAN/CSA-C22.2 No. 60950-1-03/UL 60950-1, File No. E174104
- TÜV Product Service (EN60950)
 Certificate No. B04 06 38572 044
- CB report and certificate to IEC60950, Certificate No. US/8292/ UL





Electrical Specifications					
Input					
Input voltage range	(See Note 3)	4.5 - 5.5 Vdc			
Input current	No load	10 mA typical			
Remote ON/OFF	(See Note 1)	Positive logic			
Undervoltage lockout		3.7 - 4.3 V typical			
Track input voltage	Pin 8 (See Note 6 & 7)	±0.3 Vin			
Output					
Voltage adjustability	(See Note 4)	0.8 - 3.6 Vdc			
Setpoint accuracy		±2.0% Vo			
Line regulation		±10 mV typical			
Load regulation		±12 mV typical			
Total regulation		±3.0% Vo			
Minimum load		0 A			
Ripple and noise	20 MHz bandwidth	30 mV typical			
Temperature co-efficient	-40 °C to +85 °C	±0.5% Vo			
Transient response	(See Note 5)	70 µs recovery time Overshoot/undershoot 100 mV			
Margin adjustment		±5.0% Vo			

All specifications are typical at nominal input, full load at 25 °C unless otherwise stated. Cin = 470 μ F, Cout = 0 μ F.





^{*}Auto-track is a trademark of Texas Instruments.

General Specifications					
Efficiency	(See Efficiency Table)	95% max.			
Insulation voltage		Non-isolated			
Switching frequency		275 - 325 kHz			
Approvals and standards		EN60950, UL/cUL60950			
Material flammability		UL94V-0			
Dimensions	LxWxH	34.80 x 15.75 x 9.00 mm 1.370 x 0.620 x 0.354 in			
Weight		5 g (.18 oz)			
MTBF	Telcordia SR-332	7,092,000 hours			

11 11

EMC Characteristics				
Electrostatic discharge	EN61000-4-2, IEC801-2			
Conducted immunity	EN61000-4-6			
Radiated immunity	EN61000-4-3			

Environmental Specifications					
Thermal performance (See Note 2)	Operating ambient temperature Non-operating temperature	-40 °C to +85 °C -40 °C to +125 °C			
MSL ('Z' suffix only)	JEDEC J-STD-020C	Level 3			
Protection					
Short-circuit	Auto reset	27.5 A typical			
Thermal		Auto recovery			

Ordering Information								
Model Output Power Input		Output	Output Current	Output Current	Efficiency	Regulation		
Number (9)	(Max.)	Voltage	Voltage	(Min.)	(Max.)	(Typical)	Line	Load
PTH05010	54 W	4.5 - 5.5 Vdc	0.8 - 3.6 V	0 A	15 A	95%	±10 mV	±12 mV

Part Number System with Options

Product Family	Input Voltage	Output Current	Mechanical Package	Output Voltage Code	Pin Option	Mounting Options	Pin Option
PTH	05	01	0	W	Α	s	Т
Point-of-Load Alliance compatible	05 = 5 V	01 = 15 A	Always 0	W = Wide		D = Horizontal through- hole (RoHS 6/6) Z = Surface-mount solder ball (RoHS 6/6)	No Suffix = Trays T = Tape and Reel®

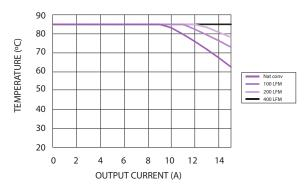
Output Voltage Adjustment

The ultra-wide output voltage trim range offers major advantages to users who select the PTH05010. It is no longer necessary to purchase a variety of modules in order to cover different output voltages. The output voltage can be trimmed in a range of 0.8 Vdc to 2.5 Vdc. When the PTH05010 converter leaves the factory the output has been adjusted to the default voltage of 0.8 V.

Efficiency Table (Io = 45 A; Vin = 5 V)				
Output Voltage	Efficiency			
Vo = 1.0 V	86%			
Vo = 1.2 V	88%			
Vo = 1.5 V	90%			
Vo = 1.8 V	91%			
Vo = 2.0 V	92%			
Vo = 2.5 V	93%			
Vo = 3.3 V	95%			

Notes:

- 1. Remote ON/OFF. Positive Logic ON: Pin 3 open; or V > Vin 0.5 V OFF: Pin 3 GND; or V < 0.8 V (min 0.2 V).
- 2. See Figures 1 & 2 for safe operating curves.
- A 470 µF electrolytic input capacitor is required for proper operation. The capacitor must be rated for a minimum of 700 mA rms of ripple current.
- 4. An external output capacitor is not required for basic operation. Adding 330 μ F of distributed capacitance at the load will improve the transient response.
- 5. 1 A/ μ s load step, 50 to 100% lomax, Cout = 330 μ F.
- 6. If utilized Vout will track applied voltage by ± 0.3 V (up to Vo set point).
- 7. The pre-bias start-up feature is not compatible with Auto-TrackTM. This is because when the module is under Auto-TrackTM control, it is fully active and will sink current if the output voltage is below that of a back-feeding source. Therefore to ensure a pre-bias hold-off, one of the following two techniques must be followed when input power is first applied to the module. The Auto-TrackTM function must either be disabled, or the module's output held off using the Inhibit pin. Refer to Application Note 155 for more details.
- 8. Tape and reel packaging only available on the surface-mount versions.
- NOTICE: Some models do not support all options. Please contact your local Artesyn
 representative or use the on-line model number search tool at http://www.artesyn.com to find
 a suitable alternative.



tp tp tp

Figure 1 - Safe Operating Area Vin = 5 V, Output Voltage = 3.3 V (See Note A)

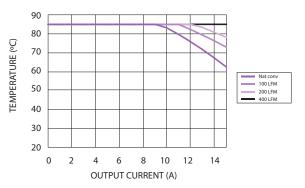


Figure 2 - Safe Operating Area
Vin = 5 V, Output Voltage = 1.0 V (See Note A)

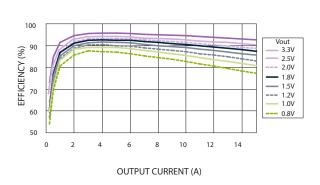


Figure 3 - Efficiency vs Load Current Vin = 5 V (See Note B)

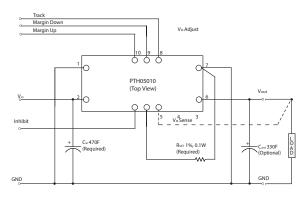


Figure 4 - Standard Application

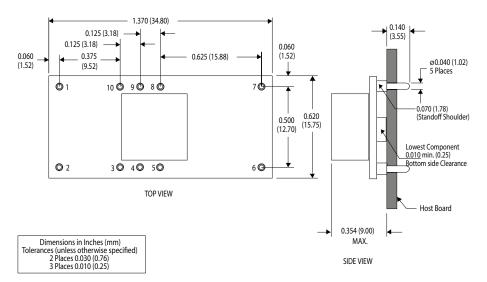
Notes:

- A. SOA curves represent the conditions at which internal components are within the Artesyn derating guidelines.
- B. Characteristic data has been developed from actual products tested at 25 °C. This data is considered typical data for the converter.



Mechanical Drawings

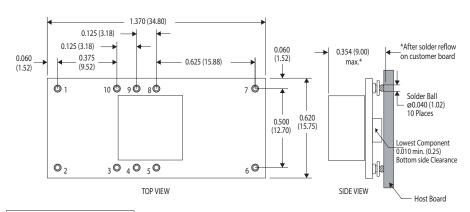
Plated through-hole



In the Line Rep

Pin Assignments			
Pin	Function		
1	Ground		
2	Vin		
3	Inhibit*		
4	Vo adjust		
5	Vo sense		
6	Vout		
7	Ground		
8	Track		
9	Margin down*		
10	Margin up*		
*Denotes negative logic: Open = Normal operation Ground = Function active			

Surface-mount



Dimensions in Inches (mm)
Tolerances (unless otherwise specified)
2 Places 0.030 (0.76)
3 Places 0.010 (0.25)

WORLDWIDE OFFICES

Americas

2900 South Diablo Way Suite B100 Tempe, AZ 85282, USA +1 888 412 7832

Europe (UK)

Ground Floor Offices, Barberry House 4 Harbour Buildings, Waterfront West Brierley Hill, West Midlands DY5 1LN, UK +44 (0) 1384 842 211

Asia (HK)

14/F, Lu Plaza 2 Wing Yip Street Kwun Tong, Kowloon Hong Kong +852 2176 3333



www.artesyn.com

For more information: www.artesyn.com
For support: productsupport.ep@artesyn.com