# Temptronic

## ATS-770-M THERMOSTREAM® -100° to +225°C

Advanced Temperature Source for fast and precise thermal conditioning of components, parts, hybrids, modules, subassemblies, and printed circuit boards. Capable of ultra-low temperatures **without** the use of Liquid Nitrogen (LN<sub>2</sub>) or Liquid Carbon Dioxide (LCO<sub>2</sub>).

## **PERFORMANCE:**

#### **Temperature Range\***

-95 to +225°C (50Hz) -100 to +225°C (60Hz) *No LN<sub>2</sub> or LCO<sub>2</sub> Required* 

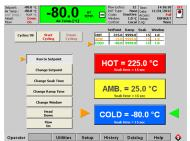
## Transition Rate\*

-55 to +125°C, approx. 12 seconds or less 125 to -55°C, approx. 12 seconds or less

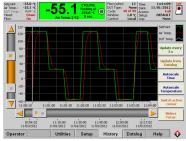
## System Airflow Output\*

4 to 12scfm (1.9 to 8.5 l/s) Continuous

\*under nominal operating conditions ultimate low temperature achieved at 8scfm



**OPERATOR SCREEN** 



DATALOG SCREEN

## **TEMPERATURE CONTROL:**

**Temperature Display & Resolution** +/- 0.1°C

#### **Temperature Accuracy**

1.0°C (when calibrated against NIST standard)

## **DUT Temperature Control**

Proprietary control algorithm enables DUT temperature to be directly controlled

## **DUT Sensor Ports**

Internal diode, thermocouples (T & K), RTD (100 Ohm platinum)



## FEATURES:

## Frost Free Feature

Dry air purge for tester interface, prevents condensation: 0.5 to 3scfm (0.25 to 1.5 l/s) **ECO Friendly Features** 

- Automatic Power Reduction : reduces power usage during idle periods
- Heat Only Mode: reduces power usage when cold temperatures are not used

### **Heated Defrost Feature**

Quickly removes moisture buildup from internal chiller

#### Fully Adjustable Thermal Head

- Windows® OS
- Local & Remote Operations
- LabView<sup>™</sup> & LabWindows® drivers
- On-Screen Help
  Ethernet IEEE 400
- Ethernet, IEEE-488, RS232 ports

## APPLICATION OPTIONS:

## Thermal Cap or FlexExtender Hose

4.5 or 5.5 inch ID Thermal Cap or optional FlexExtender Hose for connection to external Thermal Chambers or enclosures

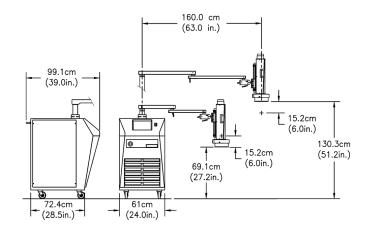
#### MobileTemp<sup>™</sup> Thermal Chambers

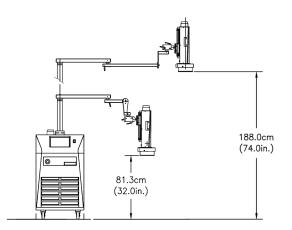
Temperature Chambers designed specifically for uses with ATS THERMOSTREAM® Systems. See Additional Datasheets for details.

- USB, keyboard, mouse, & printer ports
- customizable and savable test setups
- Program & Datalog Storage (via ethernet or USB)
- User Defined Temperature Limits









## SYSTEM DIMENSIONS STANDARD

## SYSTEM DIMENSIONS EXTENDED HEIGHT

FACILITY REQUIREMENTS		
Power <sup>1</sup>	200 - 250 VAC (230V nominal), 50/60Hz, 30 amp, 1phase	
COMPRESSED AIR <sup>2</sup>		
Clean, Dry Air (CDA)	Filtered to 5 micron particulate contamination. Oil Content: <0.1 ppm, by weight, filtered to 0.01 micron oil contaminant. Dewpoint: <10°C @ 6.2 BAR (90PSI)	
Air Supply Pressure	6.2 to 7.6 BAR (90 to 110 PSIG)	
Total Air Flow Rate Required	7.1 to 14.2 l/s (15-30 scfm), 11.8 l/s (25 scfm) nominal	
Air Supply Temperature	+20° to +25°C; +22°C nominal	
OPERATING ENVIRONMENT <sup>2</sup>		
Operating Temperature	+20° to +28°C; +23°C nominal	
Humidity	0 to 60%; 45% nominal	

WEIGHTS & DIMENSIONS		
Base <sup>3</sup>	Width: 61.0 cm (24 in.), Depth: 72.4 cm (28.5 in.), Height: 108 cm (42.5 in.)	
System Weight	Not packed: 236 kg (520 lbs.) Packed: 365 kg (805 lbs.)	
Mobility	Four static dissipative, swivel caster wheels	
Maximum Reach	160.0cm (63 in.)	
Maximum Operating Height	130.3 cm (51.2 in.) Extended height option: 188.0 (74.0 in.)	
Minimum Operating Height	69.1 cm (27.2 in.) Extended height option: 81.3 (32.0 in.)	
Noise Level	<65dBA	

SERVICE & SAFETY		
Refrigerants	HCFC and CFC-free, non-toxic, non-flammable	
Serviceability	Auto-diagnostics and field replaceable modules	
Over Temperature Protection	+230°C (factory set): Operator can set high and low air temperature limits	

<sup>1</sup>System is configured for operation within voltages listed above using an internal transformer. Please specify power configuration with order <sup>2</sup>Under operating conditions which are greater or less than nominal, performance may be less than specification provided <sup>3</sup>An additional 20.3cm (8 in.) clearance is required for supply connections and cabinet ventilation

